2020 THRIVE LANDSCAPE SOLUTIONS

Western U.S. & Canada



Grow a Landscape Favorite Again with NEW Beacon® Impatiens!



Impatiens walleriana is back in the shade without the risk of disease!

Extensive trialing has proven that Beacon Impatiens provides genetic high resistance to Impatiens downy mildew – eliminating the need for costly mid-season replacements. Plus, they can be grown like you used to grow Impatiens, without any fungicides or special care regimens.

For fast-filling, season-long color in the landscape, you can count on Beacon Impatiens to thrive!

Visit ballseed.com/beaconimpatiens for more information.

TOP TIPS FOR LANDSCAPE PLANTING SUCCESS

Plant "fresh"

- Work on a plan with your grower for realistic timing on pre-season delivery
- Note that root bound plants suffer more transplant shock (depending on the species)

Know your soil - pH & Salts

- Strive for greater air porosity you'll want more air than water!
 - Organic matter increases air porosity
- Soil pH, or how tight nutrients hold to soil (pH "range")
 - Less than 6.0 = Nutrients leached = Small leaves, marginal chlorosis
 - Greater than 7.5 = Nutrients bound tight = Young leaf chlorosis, stunting
- · Low EC: Causes small, weak plants
- High EC: Causes marginal necrosis (brown edges) and stunted plants

Watering - 50% of landscape water is wasted

- More plants die due to overwatering than to under watering
- · Reduce water as plants fill in the beds
- · When leaves touch, they've had enough!

Fertilization – 3 elements to promote plant health and growth

- · N (nitrogen): "Gas" to grow
- · P (phosphorus): Stem stretch, roots and flowering
- · K (potassium): "Tone", how rigid the plant is

Plant for success – Avoid soil compaction!


- · Small beds
 - Cultivate the soil before planting
 - When possible, work from perimeter stay out of the bed
 - Avoid "knee blight" kneeling compacts the soil
- Large beds
 - Cultivate from the center out and plant as you go, cultivate the edge and plant as you go or work from one side to the other
- Moisture content of plant tray soil should match the moisture content of the destination bed soil
- Match crown of plant to the soil level (like you would a tree!)

Visit BallLandscape.com for more Tips for planting success.

WHAT TO ORDER WHEN

Western U.S. & Canada

JANUARY PRE-BOOK Fall cyclamen, poinsettias and mums now for best availability.	FEBRUARY ORDER Spring and warmseason color, plus Fall perennials.	MARCH	APRIL ORDER Fall mums.
MAY	JUNE ORDER Fall pansies, poinsettias, cyclamen and other cool-season color.	JULY	AUGUST
SEPTEMBER PRE-BOOK Spring and warm-season color, plus Fall perennials for best availability.	OCTOBER	NOVEMBER ORDER Spring and warm-season color.	DECEMBER



ht: 14 to 20 in. (36 to 51 cm) ad: 30 to 48 in. (76 to 122 cm)




NEW COLORRUSH™ WHITE PETUNIA •



LUCKY™ LANTANA SERIES <mark>○</mark>

TITAN™ VINCA SERIES •

leight: 14 to 16 in. (36 to 41 cm) pread: 10 to 12 in. (25 to 30 cm)



LUCKY STAR® PENTAS SERIES •

eight: 18 to 24 in. (46 to 61 cm) oread: 18 to 24 in. (46 to 61 cm)


BallSeed



LATINIA CYCLAMEN SERIES 🔾











CRAZYBLUE PEROVSKIA 🗢

eight: 16 to 18 in. (41 to 46 cm) pread: 14 to 16 in. (36 to 41 cm)

eight: 5 to 7 in. (13 to 18 cm) oread: 36 to 48 in. (91 to 122 cm





leight: 12 to 18 in. (30 to 46 cm) Spread: 16 to 18 in. (41 to 46 cm)



DOUBLE ZAHARA™ ZINNIA SERIES •











eight: 10 to 12 in. (25 to 30 cm) pread: 10 to 12 in. (25 to 30 cm)



Height: 28 to 36 in. (71 to 91 cm) Spread: 24 to 30 in. (61 to 76 cm)



Height: 18 to 20 in. (46 to 51 cm) Spread: 22 to 24 in. (56 to 61 cm)

